

# **Intellect Design Arena Limited**

Earnings Announcement Q1 FY18 ending 30<sup>th</sup> June 2017

August 11, 2017

### Disclaimer

'Intellect Design Arena Limited is in the process of rights issue of its equity shares which is subject to receipt of requisite approvals, market conditions and other considerations\_and has filed the letter of offer with the stock exchanges. The Issue opened for subscription on July 26, 2017 and closed on August 9, 2017. The letter of offer is available on the website of SEBI at <u>www.sebi.gov.in</u> as well as on the website of the lead manager at <u>www.sparkcapital.in</u>.



Q1 FY18 Highlights

### **Executive Summary- Q1 FY 18**

- Intellect revenue grew 22% in dollar terms over last year same quarter.
  Revenues stood at \$ 37.41 mn (in INR 241.2 Cr) as compared to \$30.74 mn (in INR 205.8 cr) in the same quarter last year
- Gross Margin stood at 119 Cr in Q1 FY 18 as against 105 Cr in the same quarter last year
- The company registered positive EBITDA which stood at Rs. 16.15 Cr and positive Net Profit
- For two quarters in a row, collections are above operating revenues. Collections for Q1FY 18 stood at Rs. 258.5 Cr.



Q1 FY18 Highlights

### **Executive Summary- Q1 FY 18**

- Days of Sales Outstanding (DSO) improved by 24 days, falling from 182 days in the last year to 158 days in Q1FY18.
- License and AMC revenue for Q1 FY 18 LTM grew by 27% as against the same quarter last year
- Revenue from Advanced Markets stood at Rs. 110.63 Cr and revenue from Emerging Markets stood at Rs. 130.54Cr

Acclaimed by Experts

#### **Leadership Position**

Forrester report, Global Banking Platform Deals Survey 2017

## **FORRESTER**<sup>®</sup>

### **Global Pursuer**

Ranked 3rd consecutive year for New Named Deals

## **Global Player**

Ranked 5th consecutive year for Combined Deals (New and Existing Deals)

### **Financial Highlights**



Q1 FY18



Average USD – INR Conversion rate for the quarter (1<sup>st</sup> April 2017 – 30th June 2017) stands at Rs. 64.46

### **Q1 FY 18 Financial Highlights**

37.41 Mn \$ Revenues for Q1 FY 18 \$ terms



YoY revenue growth

₹241.2 Cr Revenues for Q1 FY18 INR terms 17% 个

YoY revenue growth

**119 Cr** Gross margin

**49.2%** Gross margin %




Reduction of DSOs

Healthy Collections for two quarters in a row


Collection of Rs 259 Cr in Q1 FY 18 was higher than the revenue of Rs 241 clocked in this quarter

#### Collections



Receivables Days (DSO) has been calculated based on annualising the revenue for the period ending 30<sup>st</sup> June 2017 and as per the formula used in the LOF i.e: (Trade Receivables + Revenue Accrued But not billed) / Total Revenue) \*365, as per the Consolidated Summary Statements

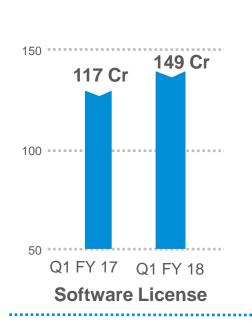


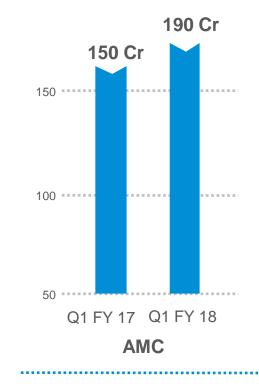




License and AMC revenue for Q1 FY18 LTM grew by 27% as against the LTM of the same quarter last year

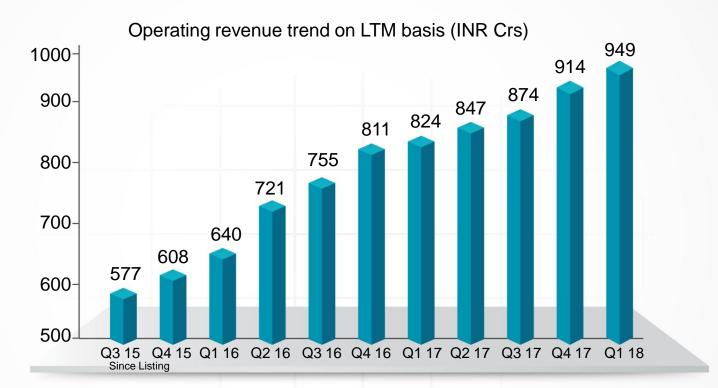
#### License and AMC Revenue-LTM







**Financial Growth** 



Positive Trending Performance over 11quarters

> LTM = Revenue of current guarter + last three guarters



#### **Revenue contribution**



#### **Revenue from Advanced Markets**

Rs. 110.63 Cr in Q1 FY 18

Rs 94.88 Cr in Q1 FY 17



#### **Revenue from Emerging Markets**

Rs. 130.54 Cr in Q1 FY 18

Rs. 109.71 Cr in Q1 FY 17



Function wise classification of statement of Profit and Loss Account (Consolidated Unaudited)

### Financial Results for the First Quarter FY18 Ended June 30, 2017

	QUARTER ENDED			YEAR ENDED
Particulars	June 30, 2017 (Q1 FY 18)	March 31, 2017 (Q4FY17)	June 30, 2016 (Q1 FY17)	March 31, 2017 (FY17)
INCOME				
Revenue from Operations	24,116.80	25,035.15	20,580.25	91,357.50
EXPENDITURE				
Software development expenses	12,255.40	12,465.39	10,122.64	46,326.00
Selling & marketing and General & Administrative expenses	8,627.22	8,559.52	10,127.20	39,102.94
Research & Engineering expenses	1,424.27	1,673.69	1,429.35	7,192.08
Provision for Debts and Write offs	195.00	772.14	126.00	1,233.16
Total Expenditure	22,501.89	23,470.74	21,805.19	93,854.18
EBITDA	1,614.91	1,564.41	(1,224.94)	(2,496.68)
Depreciation/Amortisation	588.80	600.58	591.13	2,413.99
Finance Charges	418.39	402.50	161.09	1,130.24
Profits / (Loss) before other income / minority interest	607.72	561.33	(1,977.16)	(6,040.91)
Other Income including exceptional items	298.64	177.98	1,572.97	3,429.72
Minority Interest/ Share of profit/(loss ) of Associate Companies	(469.32)	31.98	125.28	656.24
Profit / (Loss) before tax	437.04	771.29	(278.91)	(1,954.95)
Provision for taxation	363.24	(705.87)	350.00	283.63
Profit / (Loss) after tax	73.80	1,477.16	(628.91)	(2,238.58)

### **Management Commentary**



Arun Jain Chairman & Managing Director

**Arun Jain, Chairman and Managing Director, Intellect Design Arena Limited** said, "We are consistently winning deals with financial institutions worldwide and this is a validation of our technology, delivery and customer engagement. Our proactive investments in building next generation technologies like Digital on Native Cloud, Artificial Intelligence on Big Data have placed Intellect in a premium position. Intellect being rated #2 in Digital Banking by IBS Intelligence globally is yet another endorsement of the customer experience provided by us among crowded competition."



**S Swaminathan** Chief Financial Officer

**S Swaminathan, Chief Financial Officer, Intellect Design Arena Limited, said,** *"We are happy to observe for the second consecutive quarter, the cost and cash management initiatives have been sustained in delivering positive EBITDA as well as reduction in DSO days."."* 

### **Fund Raising Plan**



#### **Fund Raising Plan**

Our Company's issue of equity shares to its shareholders, of INR 198.97 crores, (**Issue**) opened for subscription on July 26, 2017 and closed on August 9, 2017. The equity shares to be issued pursuant to the Issue are, on finalization of the basis of allotment and subject to receipt of final approvals, expected to be listed within the timeframe prescribed by applicable regulations



© 2017, Intellect Design Arena Limited.

All rights reserved. These materials are confidential and proprietary to Intellect and no part of these materials should be reproduced, published in any form by any means, electronic or mechanical including photocopy or any information storage or retrieval system nor should the materials be disclosed to third parties without the express written authorization of Intellect Design Arena Limited.